

300W Single Output with PFC Function

HRPG-300 series



Features :

- Universal AC input / Full range
- Built-in active PFC function, PF>0.95
- High efficiency up to 89% (typ.)
- Withstand 300VAC surge input for 5 seconds
- Protections: Short circuit / Overload / Over voltage / Over temperature
- Built-in constant current limiting circuit
- 1U low profile 41mm
- Built-in cooling Fan ON-OFF control (load)
- With DC OK signal output
- Built-in remote ON-OFF control
- Stand by 5V@0.3A
- Built-in remote sense function
- No load power consumption<0.5W
- 5 years warranty

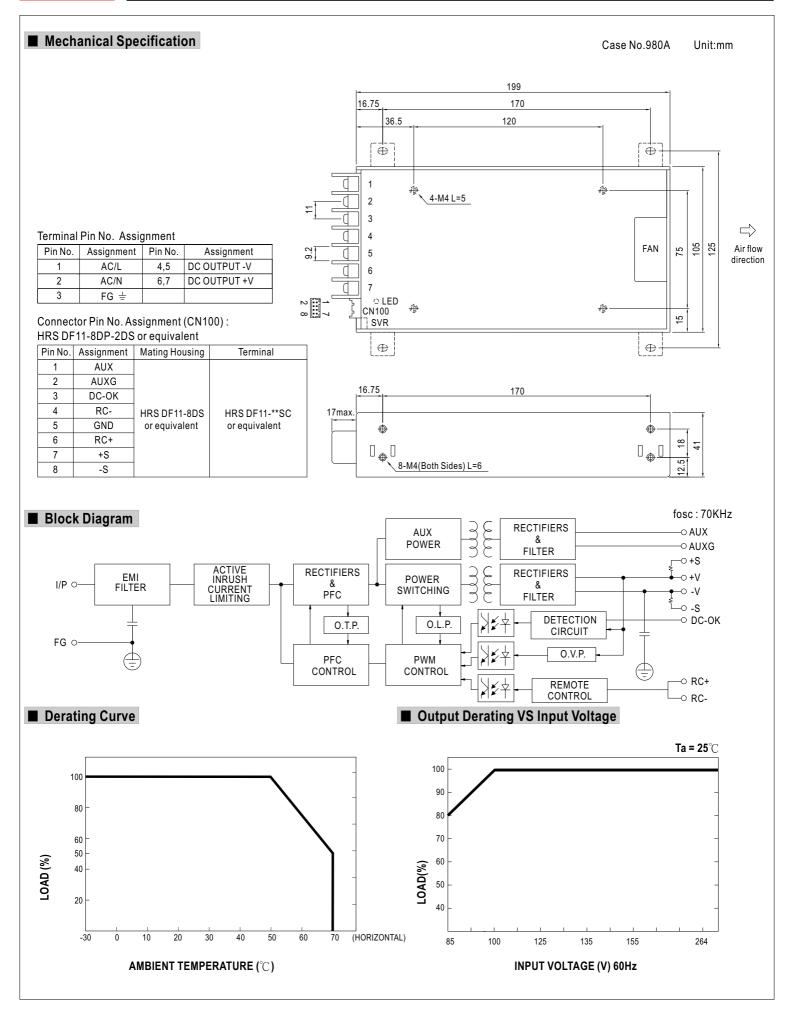


SPECIFICATION

MODEL		HRPG-300-3.3	HRPG-300-5	HRPG-300-7.5	HRPG-300-12	HRPG-300-15	HRPG-300-24	HRPG-300-36	HRPG-300-48
	DC VOLTAGE	3.3V	5V	7.5V	12V	15V	24V	36V	48V
OUTPUT	RATED CURRENT	60A	60A	40A	27A	22A	14A	9A	7A
	CURRENT RANGE	0~60A	0~60A	0~40A	0~27A	0~22A	0~14A	0~9A	0~7A
	RATED POWER	198W	300W	300W	324W	330W	336W	324W	336W
	RIPPLE & NOISE (max.) Note.2	80mVp-p	90mVp-p	100mVp-p	120mVp-p	150mVp-p	150mVp-p	250mVp-p	250mVp-p
	VOLTAGE ADJ. RANGE	2.8~3.8V	4.3~5.8V	6.8~9V	10.2 ~ 13.8V	13.5 ~ 18V	21.6~28.8V	28.8~39.6V	40.8 ~ 55.2V
	VOLTAGE TOLERANCE Note.3		±2.0%	±2.0%	±1.0%	±1.0%	±1.0%	±1.0%	±1.0%
	LINE REGULATION	±0.5%	±0.5%	±0.5%	±0.3%	±0.3%	±0.2%	±0.2%	±0.2%
	LOAD REGULATION	±1.0%	±1.0%	±1.0%	±0.5%	±0.5%	±0.5%	±0.5%	±0.5%
	SETUP, RISE TIME	1000ms, 50ms/230VAC 2500ms, 50ms/115VAC at full load							
	HOLD UP TIME (Typ.)	16ms/230VAC 16ms/115VAC at full load							
		85 ~ 264VAC 120 ~ 370VDC							
	FREQUENCY RANGE	47~63Hz							
	POWER FACTOR (Typ.)	PF>0.95/230V/	AC PE>0.9	9/115VAC at full	load				
INPUT	EFFICIENCY (Typ.)	79%	82%	86%	88%	88%	87%	88%	89%
	AC CURRENT (Typ.)	5A/115VAC	2.5A/230VAC	0070	0070	0070	0170	0070	0070
	INRUSH CURRENT (Typ.)	35A/115VAC 2.5A/230VAC 35A/115VAC 70A/230VAC							
	LEAKAGE CURRENT			•					
	LEARAGE CORRENT	<1mA / 240VAC 105 ~ 135% rated output power							
	OVERLOAD			ent limiting, recov	ara automatically	ofter fault condit	ion is removed		
		3.96 ~ 4.62V	6 ~ 7V	9.4 ~ 10.9V	14.4 ~ 16.8V	18.8 ~ 21.8V	30 ~ 34.8V	41.4 ~ 48.6V	57.6~67.2
DOTECTION	OVER VOLTAGE		-				30 34.00	41.4 9 40.0 V	51.0 * 01.2
PROTECTION				t down o/p voltage, re-power on to recover					
		$\frac{90^{\circ}\text{C}\pm5^{\circ}\text{C}}{100^{\circ}}$							
	OVER TEMPERATURE	100°C ±5°C for 3.3V,5V,7.5V ; 95°C ±5°C for others (TSW2: detect on heatsink of power diode)							
	5V STANDBY	Protection type : Shut down o/p voltage, recovers automatically after temperature goes down							
FUNCTION		5VSB : 5V@0.3A ; tolerance ± 5%, ripple : 50mVp-p(max.)							
FUNCTION	DC OK SIGNAL	PSU turn on : 3.3 ~ 5.6V ; PSU turn off : 0 ~ 1V							
	REMOTE CONTROL	RC+ / RC-: 4 ~ 10V or open = power on; 0 ~ 0.8V or short = power off							
	WORKING TEMP.	-30 ~ +70°C (Refer to output load derating curve)							
	WORKING HUMIDITY	20 ~ 90% RH non-condensing							
ENVIRONMENT	STORAGE TEMP., HUMIDITY								
	TEMP. COEFFICIENT	±0.03%/°C (0 ~ 50°C)							
	VIBRATION	10 ~ 500Hz, 5G 10min./1cycle, 60min. each along X, Y, Z axes							
	SAFETY STANDARDS	UL60950-1, TU		••					
SAFETY &	WITHSTAND VOLTAGE	I/P-O/P:3KVAC I/P-FG:1.5KVAC O/P-FG:0.5KVAC							
EMC	ISOLATION RESISTANCE	I/P-O/P, I/P-FG, O/P-FG:100M Ohms / 500VDC / 25°C / 70% RH							
(Note 4)		Compliance to EN55022 (CISPR22) Class B							
	HARMONIC CURRENT	Compliance to EN61000-3-2,-3							
	EMS IMMUNITY	Compliance to EN61000-4-2,3,4,5,6,8,11, ENV50204, EN55024, EN61000-6-2, heavy industry level, criteria A							
	MTBF	176K hrs min. MIL-HDBK-217F (25 $^{\circ}$ C)							
OTHERS	DIMENSION	199*105*41mm (L*W*H)							
	PACKING	0.95Kg;15pcs/15.3Kg/0.69CUFT							
NOTE	 Ripple & noise are measure Tolerance : includes set up The power supply is consid EMC directives. 	specially mentioned are measured at 230VAC input, rated load and 25°C of ambient temperature. leasured at 20MHz of bandwidth by using a 12" twisted pair-wire terminated with a 0.1uf & 47uf parallel capacitor. set up tolerance, line regulation and load regulation. considered a component which will be installed into a final equipment. The final equipment must be re-confirmed that it still meets ided under low input voltages. Please check the derating curve for more details.							



HRPG-300 series





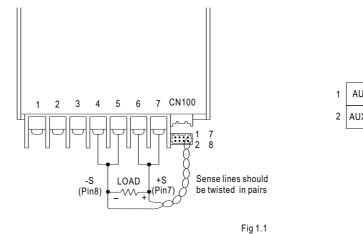
Function Description of CN100

Pin No.	Function	Description	
1	AUX	Auxiliary voltage output, 4.6~5.25V, referenced to pin 2(AUXG). The maximum load current is 0.3A. This output has the built-in oring diodes and is not controlled by the "remote ON/OFF control".	
2	AUXG	Auxiliary voltage output ground. The signal return is isolated from the output terminals (+V & -V).	
3	DC-OK	DC-OK Signal is a TTL level signal, referenced to pin5(DC-OK GND). High when PSU turns on.	
4	RC-	Remote control ground.	
5	GND	This pin connects to the negative terminal(-V). Return for DC-OK signal output.	
6	RC+	Turns the output on and off by electrical or dry contact between pin 4 (RC-), Short: Power OFF, Open: Power ON.	
7	+S	Positive sensing. The +S signal should be connected to the positive terminal of the load. The +S and -S leads should be twisted in pair to minimize noise pick-up effect. The maximum line drop compensation is 0.5V.	
8		Negative sensing. The -S signal should be connected to the negative terminal of the load. The -S and +S leads should be twisted in pair t minimize noise pick-up effect. The maximum line drop compensation is 0.5V.	

Function Manual

1.Remote Sense

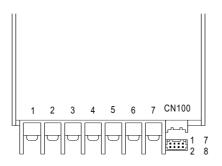
The remote sensing compensates voltage drop on the load wiring up to 0.3V.

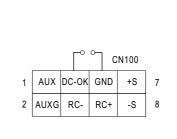


2.DC-OK Signal

DC-OK signal is a TTL level signal. High when PSU turns on.

Between DC-OK(pin6) and GND(pin4)	Output Status		
3.3 ~ 5.6V	ON		
0 ~ 1V	OFF		





CN100 1 AUX DC-OK GND +S 7

				-	•
2	AUXG	RC-	RC+	-S	8



HRPG-300 series

3.Remote Control

The PSU can be turned ON/OFF by using the "Remote ON/OFF" function

Between RC+(pin3) and RC-(pin5)	Output Status		
SW ON (Short)	OFF		
SW OFF (Open)	ON		

